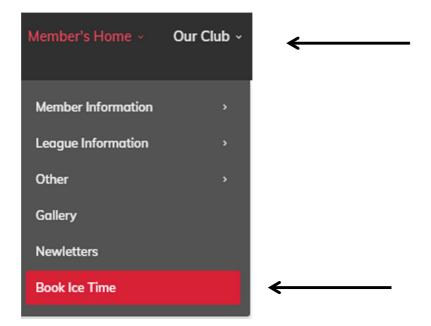
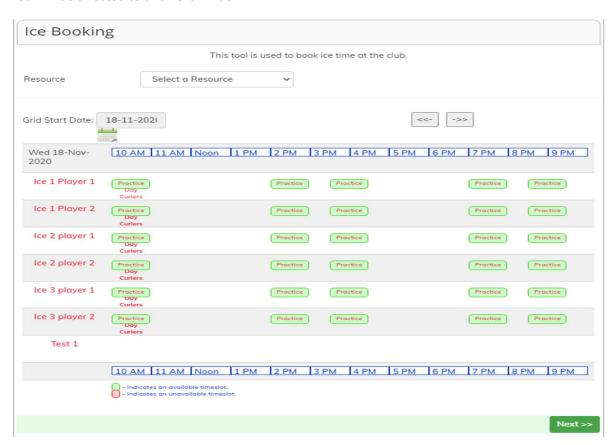
## HOW TO RESERVE AN ICE BOOKING

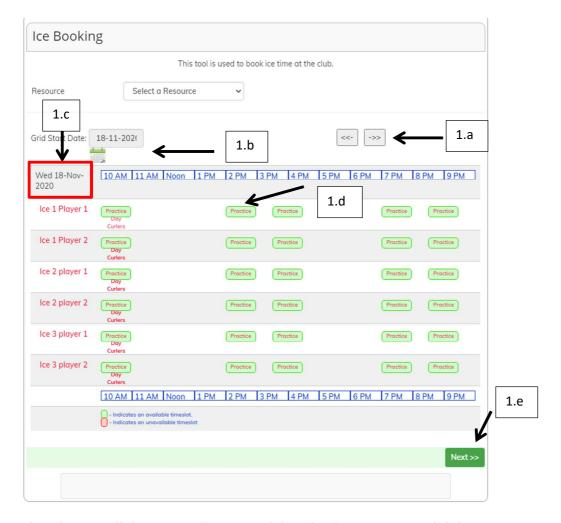
After entering your username and password, go to Member's Home then click on Book Ice Time



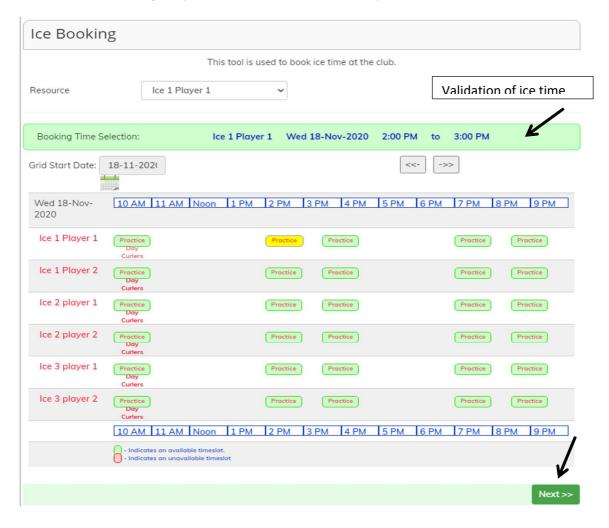
You will be directed to this next window



- 1. a You will choose the date you wish to book using the left or right arrows or
- 1. b Directly on the calendar you will choose the desired date.
- 1. c Validate the chosen date.
- 1. d You go directly to the board and click the ice and the available player.
- 1. e Click Next.



The selection will change to yellow. You validate the chosen option and click on Next.

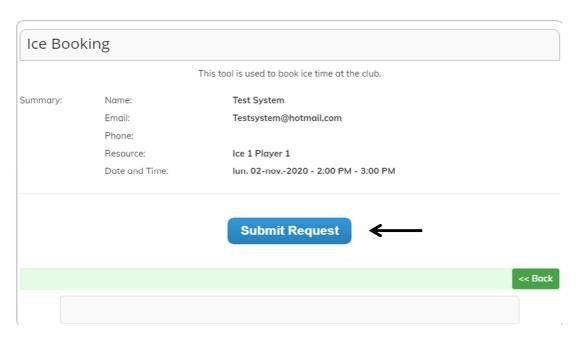


Next window will show your name and email.

## Click on Next

	This tool is used to book ice time at t	he club.
Name	Test System	
Phone	514-457-5900	/
Email	Testsystem@bdcc.ca	V
		<< Back Next >>

Last step will be to confirm the information and click on Submit Request.



Thank you, Test System.

Your request will be reviewed shortly.

Print this page

You will receive an email confirming your reservation.

IMPORTANT: Reservation is good for 1 player. If you wish to reserve for a 2nd player,

you will have to repeat the steps a second time.

Be sure to choose the same ice as you.